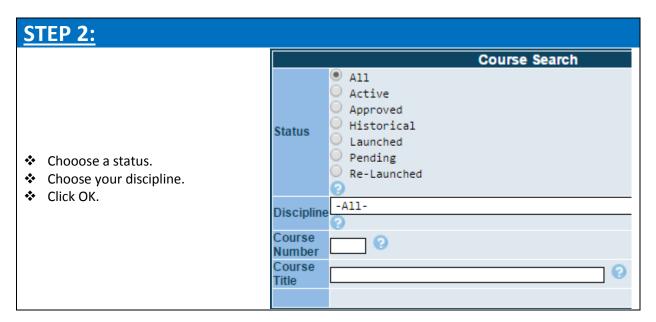
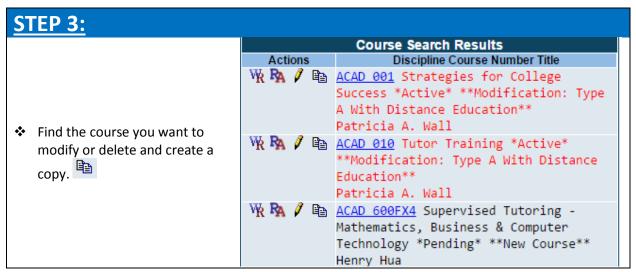


MODIFYING OR DELETING COURSES

Modifying and Deleting Courses

STEP 1: Search Program Course Users SLOs





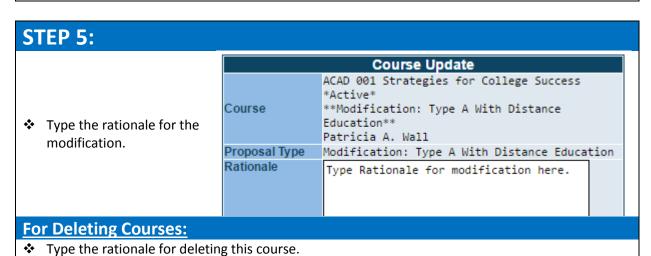


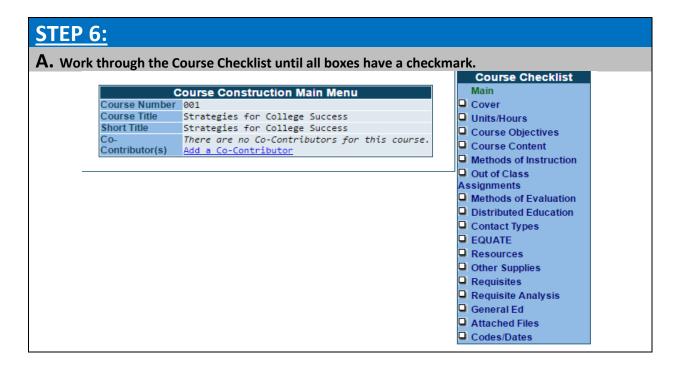
- Choose the type of modification that will be made.
- See Course Proposal Section for information on the specific proposal types.

Course Update ACAD 001 Strategies for College Success *Active* Course **Modification: Type A With Distance Education** Patricia A. Wall Proposal Type --Please select-- Next Cancel

For Deleting Courses:

Choose Course Deletion





STEP 7: Course Checklist For specific details pertaining to the Course Checklist, please see section on launching a new course. **Course Checklist** Main Cover ■ Units/Hours Course Objectives Course Content ☑ Methods of Instruction Out of Class Once all of the boxes in the Course Checklist have Assignments been checked, click Submit. ☑ Methods of Evaluation ☑ Distributed Education Contact Types Submit EQUATE Resources Other Supplies Requisites Requisite Analysis General Ed Attached Files ☑ Codes/Dates

STEP 8:

To complete this Modification or Deletion, follow instructions in the Launching Course Proposals Section.